

Polyamide Stainless Steel Chrome Powder-coating Glass

# Colour Chart Sanitary | Hardware



# SANITARY

#### **HEWI Surfaces**

Colour/Material	System 900 Q	System 900	Range 805, Range 805 Classic	System 162	System 815	System 800	System 100	WARM TOUCH	Modular washbasin system	LRV
Stainless steel, satin finish (XA)										53
Highly polished chrome (Chr)	1	1		1	1	2	2	6		71
Matt white*	3	3		3		4			3	77
Matt dark grey pearl mica*	3	3		3					3	13
Matt black*	3	3		3	3	4			3	4
Special colours <sup>5</sup>										
Insets in glass and polya	mide									
Satin-finish crystal glass										
98 HEWI signal white										86
99 HEWI pure white										83
92 HEWI anthracite grey										9
90 HEWI jet black										5
1 Deceleration at the state of second south as the										

Predominantly stainless steel with a high-quality chrome finish. Predominantly metal with a high-quality chrome finish. Predominantly stainless steel with high-quality powder-coating.

3

4

Predominantly metal with high-quality powder-coating. 5

- Powder-coating in desired colour: RAL Classic, RAL design plus or Pantone palette (Fashion, Home + Interiors Color Guide Book) or the four HEWI favourite colours.
- Chrome-look coated polyamide that is warm to touch. See material and colour coding as well as explanation of combinations on the following pages.

### **HEWI S 50 height-adjustable modules**

Plexiglass white
------------------

<b>HEWI Washbasins</b>	similar to: RAL standard					
Mineral composite	RAL 9016	79				

# HEWI PIR synthetic material | **Re-seat family**

Dark granite grey*
Forest green*

#### **HEWI Colours compared with RAL and NCS**

HEWI Colours have been classified by RAL and NCS and allocated the nearest possible colour classification. Identical colours do not exist in the RAL and NCS systems. In cases where HEWI colours and the colour classifiaction differ too greatly, no classifiaction appears in the table. Personal colour comparison should still be performed.

Due to printing process colours shown may differ slightly from the product.


	similar to:								HEWI Polyamide colours
	RAL design RAL standard	— Range LifeSy	e 802 — /stem	- System	n 800 K –				
LRV	NCS colour sample		Hinged support rail	Base colour	Accent colour	Cloak- room **	High risk products	Range 477/801 **	Colour/Material
86	- RAL 9003 -	7	7						98 HEWI signal white
83	RAL 100 90 05 RAL 9010 S 0502-G50Y								99 HEWI pure white
58	RAL 000 80 00 RAL 7035 S 2000-N								97 HEWI light grey
37	- - S 3502-G								95 HEWI stone grey
9	RAL 240 30 05 RAL 7016 -	7	7						92 HEWI anthracite grey
5	- RAL 9005 S 9000-N								90 HEWI jet black
30	RAL 080 60 10 RAL 1035 S 4005-Y20R								86 HEWI sand
14	- - S 6005-Y50R								84 HEWI umber
49	- - S 1070-G90Y								18 HEWI mustard yellow
29	- - S 2060-Y40R						***	***	24 HEWI orange
23	- - S 0580-Y80R								36 HEWI coral
9	RAL 030 30 45 RAL 3003 S 3560-R								33 HEWI ruby red
36	- - S 2070-G60Y								74 HEWI apple green
18	RAL 130 50 40 RAL 6017 -						***	***	72 HEWI may green
20	RAL 220 50 15 - S 4020-B30G								55 HEWI aqua blue
6	RAL 260 20 15 RAL 5011 -								50 HEWI steel blue
86	- RAL 9003 -							Ŧ	98 HEWI signal white active+
								Hooks 477.94B	HEWI TPU, matt
									99 HEWI pure white
									97 HEWI light grey
									95 HEWI stone grey
									92 HEWI anthracite grey
									90 HEWI jet black
									18 HEWI mustard yellow
									33 HEWI ruby red
									74 HEWI apple green
									55 HEWI aqua blue
									50 HEWI steel blue

# **HEWI** Polvamide colours

Powder-coated aluminium and synthetic material
Selected products made of matt polyamide.
For accessibility products, colours 24 (orange) and 72 (may green) are no longer available.

# Surfaces and material combinations

System 900





metal powder-coated in matt white matt white synthetic



...60 AF metal powder-coated in matt anthracite matt anthracite synthetic material



...60 CV

 metal powder-coated in matt black matt black synthetic material

#### Surfaces and material combinations

#### Miscellaneous

#### Range 802 LifeSystem



#### **Re-seat family**



...60 SD · aluminium in signal white, glossy · with grip pad in signal white, matt



...60 GU · aluminium in signal white, glossy · with grip pad in anthracite, matt



...60 DR • aluminium in anthracite, glossy • with grip pad in anthracite, matt



...60 RN • powder-coated in matt black • with gripping element in signal white matt

powder-coated in matt

with gripping element in

signal white, glossy

...60 ET

, black

...60 CV • powder-coated in matt black • with gripping element in jet black matt



#### ...60 JB

powder-coated in matt black with seat made of high-quality PIR plastic (post-industrial recycled) in forest green



• powder-coated in matt

black with seat made of high-quality PIR plastic (post-industrial recycled) in dark granite grey



### ...60 TB

aluminium in anthracite, glossy with grip pad in signal white, matt





aluminium

powder-coated in signal white, glossy







#### ....60 FH • aluminium • powder-coated in

powder-coated in anthracite, glossy

...60 DX • aluminium • powder-coated in signal white, matt



 powder-coated in pure white, matt

#### Special colours



#### ...60 ZB

powder-coated in desired colour: RAL Classic, RAL design plus or Pantone palette (Fashion, Home + Interiors Color Guide Book) or the four HEWI favourite colours



#### ...60 ZF • powder-coated in desired colour (see above) • synthetic elements/components in predefined selection options

# HARDWARE

LRV	similar to: RAL design RAL standard NCS colour sample	Cabinet furniture	Hooks	Cloakroom	Hinges	Do access Outside	or sories Inside	—— Hanc Left assortment	550KRKIGA	Functional fittings Push/pull handle	Ranges System 162	s & syste Sys 1
86	- RAL 9003											
83	- RAL 100 90 05 RAL 9010 S 0502-G50Y											
58	RAL 000 80 00 RAL 7035 S 2000-N											
37	- S 3502-G											
9	RAL 240 30 05 RAL 7016 -											
5	- RAL 9005 S 9000-N											
30	RAL 080 60 10 RAL 1035 S 4005-Y20R											
14	- - S 6005-Y50R											
49	- S 1070-G90Y											
29	- S 2060-Y40R											
23	- - S 0580-Y80R											
9	RAL 030 30 45 RAL 3003 S 3560-R											
36	- - S 2070-G60Y											
18	RAL 130 50 40 RAL 6017											
20	RAL 220 50 15 - S 4020-B30G											
6	RAL 260 20 15 RAL 5011 -											

ems		— mini —		—— bice	olor ——			Matt edition				
tem 11	162.21 PCM	111.23 PCM	Range 250***	162.21 PC	111.23 PC	Range 250***	System 111**	System 162 **	mini, bicolor	Hooks, cabinet furniture	Colour/Material	
							*			*	98 HEWI signal white	
							*	*	*	*	99 HEWI pure white	
							*			*	97 HEWI light grey	
							*			*	95 HEWI stone grey	
							*	*	*	*	92 HEWI anthracite grey	
							*	*	*	*	90 HEWI jet black	
										*	86 HEWI sand	
										*	84 HEWI umber	
										*	18 HEWI mustard yellow	
										*	24 HEWI orange	
										*	36 HEWI coral	
										*	33 HEWI ruby red	
										*	74 HEWI apple green	
										*	72 HEWI may green	
										*	55 HEWI aqua blue	
										*	50 HEWI steel blue	

# **HEWI Polyamide colours**

#### **HEWI Colours compared with RAL and NCS**

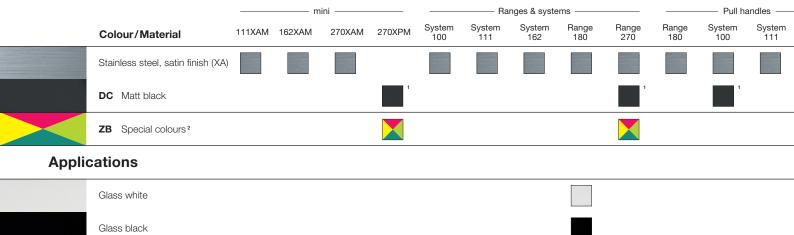
HEWI Colours have been classified by RAL and NCS and allocated the nearest possible colour classifiaction. Identical colours do not exist in the RAL and NCS systems. In cases where HEWI colours and the colour classifiaction differ too greatly, no classifiaction appears in the table. Personal colour comparison should still be performed.

Due to printing process colours shown may differ slightly from the product.

Selected products made of matt polyamide.
Only selected products.
Range 250 only available in matt polyamide.

# **HARDWARE**

#### **HEWI Surfaces**

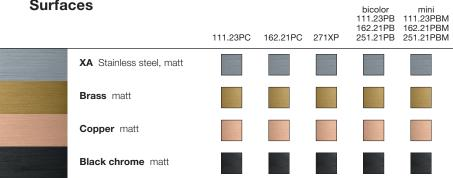


- Matt edition -

1

Powder-coated stainless steel. Powder-coating in desired colour: RAL Classic, RAL design plus or Pantone palette (Fashion, Home + Interiors Color Guide Book) or the four HEWI favourite colours. 2

# HEWI mini, bicolor | Matt edition **Surfaces**



# **HEWI Emergency door fittings**

					Panio	bar.		tungo
System 162	Door access. inside	LRV		LRV	Push & p Basic material	ull handle Tubular handle	Colour/Material	
		53		53			Stainless steel, satin finish (XA)	
					1	1	DC Matt black*	
							Polyamide colours	
				86			98 HEWI signal white	
		> 90	-	83			99 HEWI pure white	
		5		9			92 HEWI anthracite grey	
			-	5			90 HEWI jet black	
				9			33 HEWI ruby red	
				13			73 HEWI meadow green	
							<sup>1</sup> Powder-coated stainless steel	

1 \*

Powder-coated stainless steel. Available only with tubular handle in matt black.



www.hewi.com

GERMANY

HEWI Heinrich Wilke GmbH Postfach 1260 34442 Bad Arolsen Phone: +49 5691 82-0 Fax: +49 5691 82-319 international@hewi.com

#### UNITED KINGDOM

HEWI (UK) Limited Holm Oak Barn, Beluncle Halt Stoke Road, Hoo Rochester, Kent ME3 9NT Phone: +44 1634 258200 Fax: +44 1634 250099 info@hewi.co.uk www.hewi.co.uk